GrillBOSS®

A WARNING

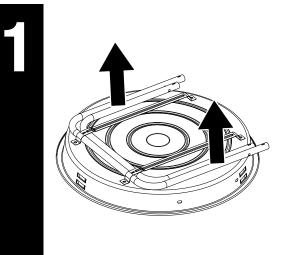
- A For Outdoor Use Only (outside any enclosure).
- A This grill is for outdoor use only, and should not be used in a building, garage or any other enclosed area.
- $oldsymbol{A}$ Do NOT operate, light or use this appliance within ten feet (3.05 m) of walls, structures or buildings.
- A This grill is NOT intended for and should never be used as a heater. TOXIC fumes can accumulate and cause asphyxiation.
- ▲ Do NOT use grill for indoor cooking. TOXIC carbon monoxide fumes can accumulate and cause asphyxiation. ▲ Do NOT use gasoline, kerosene or alcohol for lighting.
- A Never touch grates, ashes or coals to see if they are hot.
- A Do NOT use on wooden decks, wooden furniture or other combustible surfaces.
- \clubsuit Do NOT use in or on boats or recreational vehicles.
- A Position grill so wind cannot carry ashes to combustible surfaces.
- $oldsymbol{A}$ Do NOT use in high winds.
- A Do NOT leave a lit grill unattended, and especially keep children and pets away from grill at all times.
- A Do NOT attempt to move grill when in use. Allow the grill to cool before moving or storing.
- A Always place your grill on a hard, non-combustible, level surface. An asphalt or blacktop surface may not be acceptable for this purpose.
- $\ensuremath{\mathbf{A}}$ Do NOT remove the ashes until they are completely and fully extinguished.
- $\ensuremath{ {\bf A} }$ Live hot briquettes and coals can create a fire hazard.
- A Never use charcoal that has been pre-treated with lighter fluid. Use only a high grade plain charcoal, charcoal/wood mixture, lump charcoal or cooking wood.
- A Death, serious injury or damage to property may occur if the above is not followed exactly.

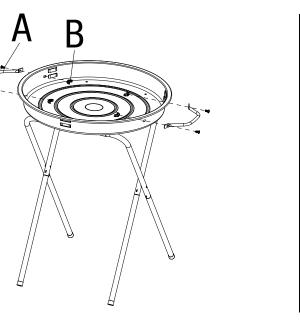
Lighting Instructions

40 cm

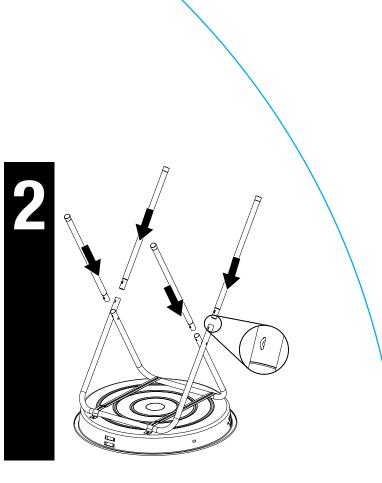
- A CAUTION: When using a liquid starter, always check bottom bowl before lighting. Fluid can collect in the bottom bowl and could ignite, resulting in a fire.
- A CAUTION: Never add lighting fluid to hot or warm coals as flashback may occur, causing serious injury or damage to property.
- f A CAUTION: Do not cook before the fuel has a coating of ash.
- A CAUTION: Preheat the barbecue for at least 30 minutes before first use.
- 1. Open lid and vents.
- 2. Make sure bottom bowl is empty.
- 3. Remove cooking grid.
- 4. Arrange charcoal briquettes on the bottom bowl.
- A WARNING: Maximum weight of charcoal to be used: total 2 kgs.
- 5. Light per instructions on fuel package.
- 6. Allow fuel time to ash into glowing coals before cooking.

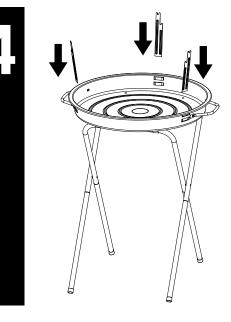
Assembly Instructions

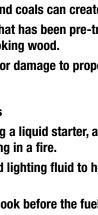












Turning Off

1. Allow charcoal to completely extinguish itself.

A WARNING: Do NOT use water to extinguish. This can be dangerous and cause damage. 2. Dispose of the ashes in a proper location.

HardwareA ScrewM5x10 Nickel Plated PhilipsTruss Head4 pcsB Wing NutM5 Steel4 pcs